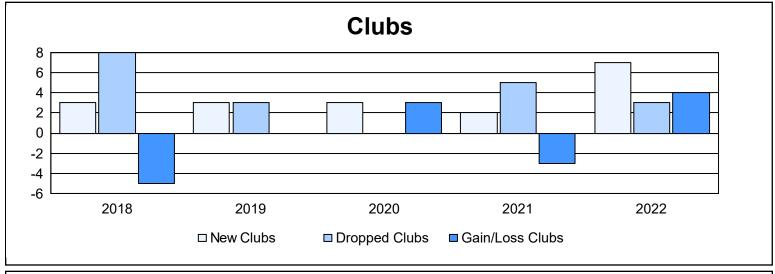
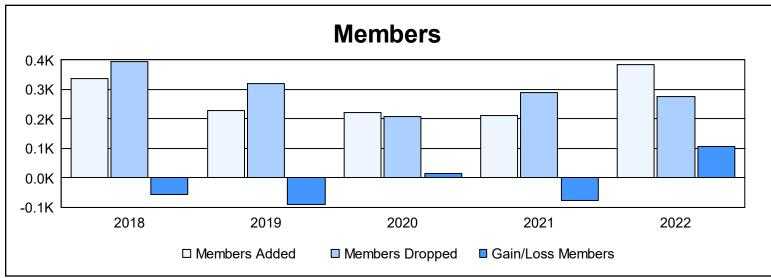
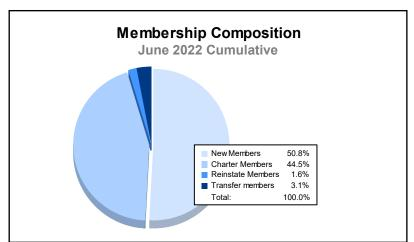
District B 2

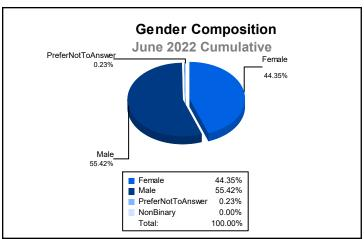
As of June 2022 Cumulative

Year	New Clubs	Dropped Clubs	Gain/ Loss Clubs	New Members	Charter Members	Reinstate Members	Transfer Members	Total Member Added	Total Members Dropped	Gain/ Loss Members
2017-2018	3	8	-5	205	86	25	20	336	394	-58
2018-2019	3	3	0	95	93	31	9	228	319	-91
2019-2020	3	0	3	122	87	9	5	223	207	16
2020-2021	2	5	-3	152	44	10	6	212	290	-78
2021-2022	7	3	4	195	171	6	12	384	277	107
Average	4	4	0	154	96	16	10	277	297	-21









MBR0065 Page 2 of 2 10/11/2022 7:46:38AM